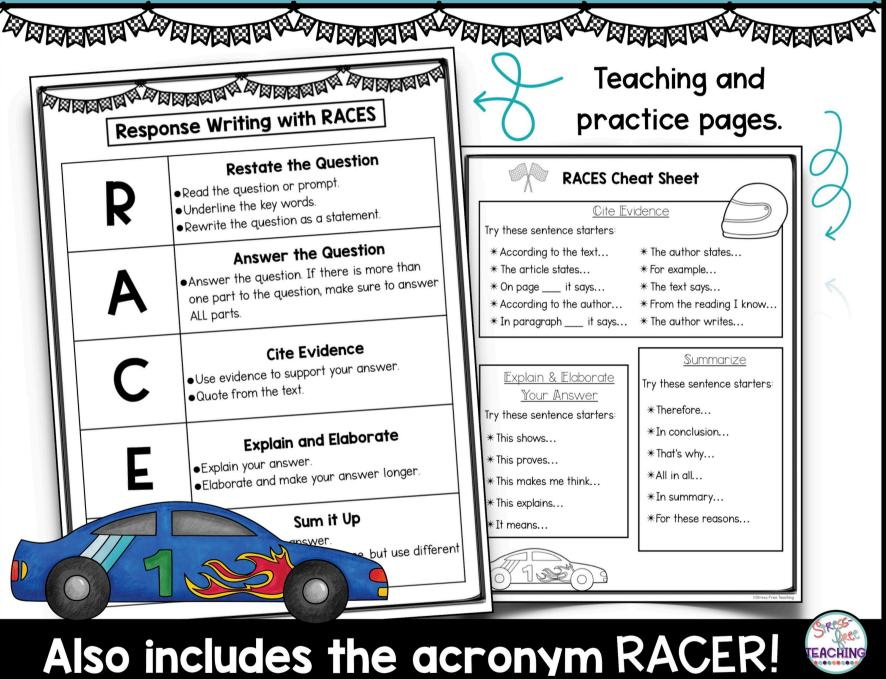
# Response Writing RACES Strategy





I appreciate that you chose to download a resource from my store! I love creating products to share and I hope that it works for you. Please contact me at <a href="mailto:stressfreeteach@gmail.com">stressfreeteach@gmail.com</a> if you have any questions or concerns.

Leaving feedback on a resource helps you and me. You will get to earn credits towards future TpT purchases and I will get to hear your thoughts on my resources. It is a win-win!



Terms of Use You may:	You may not:
* Use this resource for your own personal use or in your own classroom.	* Benefit financially from this resource in any way. You may not copy or modify any part of this resource UNLESS it was sold as an editable resource.
* Make copies for the students in your class.	* Copy this resource for other teachers or classrooms.
* Encourage interested colleagues to visit my TpT store to purchase this resource or you may purchase additional licenses at 50% off if you would like to share with teacher friends	* Share this resource with any additional teachers without purchasing additional licenses.
* Save this resource file to your school or home computer. Google Interactive resources may be used in your Google	* Post any part of this resource online for free or for sale.

#### Special thanks to the following people for creating wonderful clipart, fonts, borders or other resources.















\*\*Photographs are either free of copyright, purchased with a commercial license from Deposit Photo, or taken by Stress-Free Teaching.

#### **Teacher Notes**

The RACES strategy is an easy strategy to implement in the classroom. This strategy can be used for writing in all content areas. It is a fabulous tool to use for mandated testing, too.


This freebie includes notes pages and a template. You can read more about using it in the classroom on my blog at <a href="https://www.stress-freeteaching.com">www.stress-freeteaching.com</a>

Please contact me with any questions or concerns at <a href="mailto:stressfreeteach@gmail.com">stressfreeteach@gmail.com</a>

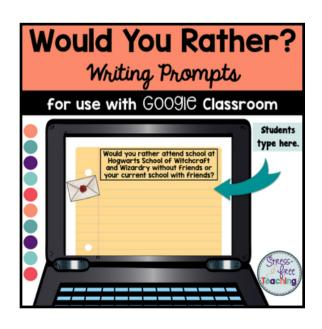
I hope it works for you!

Follow my store on Teacher's Pay Teachers and be the first to find out about new resources, discounts, and other teaching tips!

#### You may also like:









# Response Writing with RACES

ARRIGINA ARRIGINA ARRIGINA

Restate the Question Read the question or prompt. Underline the key words. Rewrite the question as a statement. **Answer the Question**  Answer the question. If there is more than one part to the question, make sure to answer ALL parts. **Cite Evidence**  Use evidence to support your answer. Quote from the text. **Explain and Elaborate** Explain your answer. • Elaborate and make your answer longer. Sum it Up Conclude your answer. •Link it to your topic sentence, but use different words.

# Response Writing with RACES

DESIGNATION OF THE PROPERTY OF

R	Restate the Question  • Read the question or prompt.  • Underline the key words.  • Rewrite the question as a statement.
A	Answer the Question  • Answer the question. If there is more than one part to the question, make sure to answer ALL parts.
	<ul> <li>Cite Evidence</li> <li>◆Use evidence to support your answer.</li> <li>◆Quote from the text.</li> </ul>
E	Explain and Elaborate  •Explain your answer.  •Elaborate and make your answer longer.
S	<ul> <li>Sum it Up</li> <li>Conclude your answer.</li> <li>Link it to your topic sentence, but use different words.</li> </ul>



## RACES Cheat Sheet

#### Cite Evidence



- \* According to the text...
- \* The article states...
- \* On page \_\_\_\_ it says...
- \* In paragraph \_\_\_\_ it says... \* The author writes...

- \* The author states...
- \* For example...
- \* The text says...
- \* According to the author... \* From the reading I know...

## Explain & Elaborate Your Answer


Try these sentence starters:

- \*This shows...
- \*This proves...
- \*This makes me think...
- \*This explains...
- \*It means...

#### Summarize

Try these sentence starters:

- \*Therefore...
- \*In conclusion...
- \*That's why...
- \*All in all...
- **∗**In summary...
- \*For these reasons...



Name
------

# On Your Mark, Get Set, Go!



	<u> </u>	
Restate the Question		
Answer the Question		
Cite the Evidence		
Explain & Elaborate Your Thinking		
<b>S</b> Sum it Up	4	

## Response Writing with RACER

A RECEIPE OF THE PROPERTY OF T

Restate the Question Read the question or prompt. Underline the key words. Rewrite the question as a statement. **Answer the Question**  Answer the question. If there is more than one part to the question, make sure to answer ALL parts. **Cite Evidence**  Use evidence to support your answer. Quote from the text. **Explain and Elaborate** Explain your answer. • Elaborate and make your answer longer. Recap Conclude your answer. •Link it to your topic sentence, but use different words.



## RACER Cheat Sheet

#### Cite Evidence





- \* According to the text...
- \* The article states...
- \* On page \_\_\_\_ it says...
- \* In paragraph \_\_\_\_ it says... \* The author writes...

- \* The author states...
- \* For example...
- \* The text says...
- \* According to the author... \* From the reading I know...

## Explain & Elaborate Your Answer


Try these sentence starters:

- \*This shows...
- \*This proves...
- \*This makes me think...
- \*This explains...
- \*It means...

#### Recap

Try these sentence starters:

- \*Therefore...
- \*In conclusion...
- \*That's why...
- \*All in all...
- \*In summary...
- \*For these reasons...



Name
------

# On Your Mark, Get Set, Go!



Restate the Question	
Answer the Question	
Cite the Evidence	
Explain & Elaborate Your Thinking	
<b>R</b> ecap	